https://doi.org/10.55544/jrasb.3.4.5

## Advancements in Soft Robotic Implants for Long-Term Drug Delivery and Tissue Monitoring

Ajay Yadav<sup>1</sup>, Vishal Rai<sup>2</sup>, Shekhar Singh<sup>3</sup> and Akanksha Kanojia<sup>4</sup> <sup>1,2,3,4</sup>Department of Pharmacy, Suyash Institute of Pharmacy, Gorakhpur, Uttar Pradesh, INDIA

<sup>2</sup>Corresponding Author: viahalrai2016@gmail.com



www.jrasb.com || Vol. 3 No. 4 (2024): August Issue

**Received:** 21-07-2024

Revised: 29-07-2024

Accepted: 11-08-2024

#### ABSTRACT

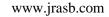
Soft robotic implants are a major upgrade in medical devices providing novel means for long-term drug administration and tissue tracking. The eco-friendly biodegradable body-prosthetic will not only be compatible with the human body, but can also mingle completely without inducing foreign-body responses and discomfort. Since these implants provide programmed and localized drug delivery; hence the significance of these sutures could be found in administering the drugs at a specific site and specific interval so as to diminish the side effects and improved therapeutic outcomes. Modern developments of soft robotics implants have improved their design, performance, interaction with biological and other natural materials. Material developments are becoming smarter, where responsive materials in the form of: smart materials, which can react to environmental stimuli and adjust drug delivery rates immediately (and); etc. Moreover, the evolution of microfabrication and nanotechnology also created high precision and less invasive devices, rendering more efficient and well-accepted to patients. These implants are especially valuable for long-term afflictions like diabetes and cancer as they streamline the ongoing, precise delivery of medications. They also have a crucial role in pain management and postoperative care, effectively providing prolonged release of analgesics, and ultimately enhance patient comfort thus contributing to smoother recovery. For tissue monitoring, implantable flexible soft robotic devices with integrated sensors and actuators are able to provide real-time data collection and analysis for the continuous monitoring of vital physiological information, such as cardiovascular health, neural activity, skin conditions (wound healing) etc. This is important, particularly for early detection of complications and receiving timely interventions to optimize patient outcomes. In the future there are a number of intriguing applications that could be developed with these soft robotic implants like personalized medicine and integration with other state-of-the-art medical technologies. Further research and development should/hopefully will address outstanding challenges e.g. technical, regulatory etc to allow more wide-ranging clinical application with consequent transformative impacts on healthcare. Finally, soft robotic implants show great potential to improve drug delivery and tissue monitoring, with continuous development bringing the field closer to better performing medical solutions.

*Keywords-* Wound Healing, Soft Robotics, Implantable Devices, Drug Delivery Systems, Tissue Monitoring, Biomedical Engineering.

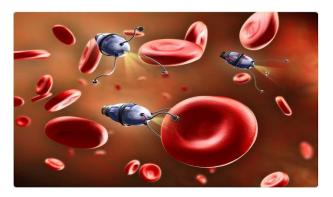
## I. INTRODUCTION

Soft Robotics ~ Disciplinary/Applicative ~ Developing medically invasive therapies using Aquatic Soft Robotic Implants – True and perfect partners the flexible physical state of soft robotics married to the very specifics that medicine requires. They are made from soft and biocompatible materials that have an equivalent mechanical status of native tissue in such areas of the body, therefore they do not cause pain or damage of any kind to the body. Compared to conventional inflexible implants where inflammation or migration could be problematic, this composite's increased flexibility helps improve the functional connection to adjacent tendons and bone.

The key element which should be understood regarding soft robotic implants is the fact that they are designed to change the ways in which drugs can be administered, as well as how tissues can be observed. They can be used in drug delivery and programmed to



release drugs in a slow and steady fashion over very long time spans leaving the body in a state where the required drug dosage levels are attained without undue and often intrusive repeated administrations. As such, it is helpful particularly for diseases that require contented insulin for lacking healthy blood sugar levels, such as diabetes and even in cancer, where particular medications must be delivered in set sections to lessen negative impacts and improve the treatment results.



In tissue monitoring, the soft robotic implants connected with sensors will allow for this type of monitoring of physiological parameters like heart rate, blood pressure and even neural activities. This allows for the identification of outliers and necessary medical response which is very instrumental in preventing adverse events or complications among the patients. These implants have the capability to match the physical property of BIO tissues as well as communicate with them; thus, it becomes easy to track processes such as wound healing and tissue regeneration.

In conclusion, soft robotic implants is an innovative invention that gives a new direction in the progression of medical devices with the likely hood of improving the quality of the patients life. With enhanced targeted drug delivery systems and a continuous, realtime tracking of crucial parameters associated with chronic diseases, the prospect of these implants breaks new ground and enhances the standard of health care delivery. [1]

## II. HISTORICAL BACKGROUND AND EVOLUTION

The development of soft robotic implants could be linked with the development of the larger field of soft robotics starting in this early millennium as researchers were in pursuit of designing technologies that could better interact with the environment. While typical robots are of rigid structure produced from metallic and plastic parts where one can easily identify the various components, soft robots are produced from silicone, gels, as well as elastomers in that they are flexible, stretch, as well as deformable to achieve distinct forms. On this basis, they are ideal for use in the medical field https://doi.org/10.55544/jrasb.3.4.5

since these structures require a gentle approach when being dealt with.

The essence of soft robotic technologies was first conceived when researchers started designing soft grippers and actuators for precision tasks, which brought forth the idea of utilizing the concept to create the devices in question which are, of course, medical devices. These are general improvements in own field knowledges such us material science, micro fabrication and biotechnology utilized in production of substantially more elaborate soft robotic implants. Implantable devices being developed today are technologies for controlling the delivery of drug, as well as the observation of the physiological state in real time, it has evolved from the primary simple concept of flexible implant devices. [2]

## III. SCOPE AND PURPOSE OF THE REVIEW

In the course of this review, the current state in the utilisation of soft robotic implants to deliver drug as well as in managing tissue health in the long-run will be discussed in details. It tells about types of such implants: design and materials, how they function, interaction with the biological environment, and the things one can do now with those implants at hand. In the framework of further review, the author will describe visionary and inventive benefits now associated with these devices concerning case study case and technologies provided. It will also examine what further developments or perhaps discoveries are expected or could be made in the chosen area of focus in the future.

The purpose of this paper is to help the researchers, practitioners, and manufacturers involved in medical device industries to understand the current and the future potentialities of the soft robotic implants. This review was useful in the critical detection of themes as well as analysis of some of the recent findings in the context of the work for enhancing improved as well as innovative meanings in the overall patient experiences and health in improved medical interventions. [3]

## IV. OVERVIEW OF MATERIALS USED IN SOFT ROBOTICS

Different flexible and compliant robotic implants are built with various materials which can provide such requisites in the medical filed as flexibility, strength and performance. These are things like elastomers, hydrogels, and others, the most recent of which are shape memory polymers, all of which have various usage possibilities due to the added option of tweaking said properties as needed. Silicone and polyurethane are used since they form elastic material and are biocompatible; they complete their services within different deformity cycles. Hydrogels are ideal

www.jrasb.com

for those smart materials that are deployed in application requiring softness and tissue like constrain because these are able to swell to a very large extent to enable them absorb large amount of water. Smart polymers transform irreversibly or reversibly in terms of their shape in response to the signals which they perceive such as heat or the change in the pH and they are useful in applications such as drug delivery for which the polymers must change shape dramatically and in a coordinated manner over definite periods.

In the last few years, implementation of smart material that can work by changing the properties when subjected to some form of environment stimulus has emerged. These are what is known as electrolastic polymers where the geometric or dimensional change occurs with help of electricity and magnetelastic polymers which also change its shape depending on presence of magnetic field. Use of such materials in construction of soft robotic implants also enhances the operation of the equipments via force feedback and haptic control necessary in order to engage the living tissue. [4]

## V. BIOCOMPATIBLE AND BIODEGRADABLE MATERIALS

Soft robotic implants being long term in human body, need to be fabricated from materials, which are completely non-toxic to the body often perhaps degradable. Inert materials are not known to provoke an immune response when put into the body, meaning that the selected implant is able to perform its tasks with no interference from the body's defense mechanisms. Some of the prevalent examples of biocompatible materials are medical grade silicones, poly urethanes, and certain grades of hydrogels only found to be safe for use in medical applications.

While on the other hand biodegradable are those that are-created to dissolve within the body after a specified time. Hence, this property is highly applicable for prosthetic implants which can be fixed temporarily into the body without the need for surgery when they are no longer required. Polylactic acid (PLA) polyglycolic acid (PGA), and their copolymer are extensively utilized biodegradable materials in soft robotics. These materials disintegrate into harmless components that would be harmlessly metabolized or else expelled from the body.

The incorporation of bio-compatibility and biodegradability of the materials used in soft robotic implants also provides the possibility of developing new methodologies or molding the organic implants to be safe for the patient and also self-adjusting to the body's physiology to avoid further surgery. [5]

## Design and Materials of Soft Robotic Implants Smart Materials and Their Properties

Smart materials are historically considered as the most suitable for the development of soft robotic implant technology due to their capacity to respond https://doi.org/10.55544/jrasb.3.4.5

actively to the stimuli received. The proposed materials improve the performance of implants, provide them with specific functions like stimulation of drug release and monitoring of tissue activity.

Key types of smart materials used in soft robotic implants include

- 1. Electroactive Polymers (EAPs): This means that such materials alter their physical dimensions or state when an electric field is present. They are employed as actuators and sensors for soft robotic implants; we can gain substantial control over the actions and feedback.
- 2. Shape-Memory Alloys (SMAs) and Polymers (SMPs): Some types of materials like SMA and SMP can regain a pre-stipulated form once exposed to particular stimuli such as variation in temperatures. This property is needed in the configuration such as in the drug delivery systems that require to change shapes to release a drug.
- 3. Magnetoactive Polymers (MAPs): These materials interact with magnetic fields making it feasible to utilise wireless signals to control the motions of the implant alongside its functioning. It is most appropriate for prophylactic use and noninvasive modifications after their implantation.
- 4. Hydrogels: Self swelling or shrinking hydrogels are useful because of their ability to change their effective size in response to pH, temperature or other stimuli, making it possible to construct 'soft interface' with tissue like compliance.
- 5. Piezoelectric Materials: These produce an electrical response to mechanical stimulus and are utilized in sensors in the stiffness of the soft robotic implants that allow tracking of physical parameters in the body.

These smart materials can be incorporated in soft robotic implants to enable more complex operations as well as tailored characteristics, which are vital in the provision of tailored molecular and molecular-related solutions. [6]

## **Design Principles and Fabrication Techniques**

Finding skins that are strong enough to support loads, flexible enough to mimic tissues, and functional enough to interact with the surroundings are important challenges in designing the soft robotic implants. The following principles guide the design and fabrication of these implants: The following principles guide the design and fabrication of these implants:

**1. Bioinspired Design:** The conjecture is derived from the ideas of using mostly organic forms and functionalities like, for instance, the fluidity of a non-spherical body like an octopus, or the adaptability of an intra-organism tissue-human organ implant.

**2. Modularity:** It is possible to devise implants with concentric layers, which can be fixed and replaced easily when necessary. Customizability is another feature inherent in the designs, as the system can be adjusted either to meet the demands of a certain patient's case and

https://doi.org/10.55544/jrasb.3.4.5

Volume-3 Issue-4 || August 2024 || PP. 28-39

www.jrasb.com

also the individual parts can be changed without influencing the rest of the system.

**3. Minimally Invasive Integration:** It is essential for implants to be designed with the least limitations as possible either by the surgical procedures needed to place the implants or to activate them. Techniques namely microfabrication and soft lithography create compact and easy to fold designs that may be inserted in the body without causing much harm to tissues neighboring the insertion point.

**4. Biocompatibility and Safety:** It is crucial to make sure that all the materials that are utilized are biocompatible and do not trigger values that would lead to an immune response. This entails most often the assessment of the composites and the structure to ensure they can withstand the test of time and or project requirements.

**5. Reliability and Longevity:** Implants must not degrade or fail over a period of years and must be able to be used multiple times. This calls for effective and rigid materials and what can be best referred to as physiological designs.

## Fabrication techniques for soft robotic implants include:

**1.3 D Printing:** Complex geometries and material combinations can be managed more effectively because of the sophisticated 3D-printing technologies, resulting in prosthetic implants that can be tailored according to individual patient requirements.

**2. Microfabrication:** Microfabrication methods that have been adapted from the production of semiconductors including photolithography and etching are applied to fabricate microstructures with high miniaturisation, an essential element when incorporating sensors and actuators in implants.

**3. Soft Lithography:** This technique is used to generate tunable, nanometer detailed topographies and geometries that are effective in constructing compliant robotic parts that must mechanically interact with biological tissue.

**4. Molding and Casting:** manual shaping techniques remain popular for fabricating large volume simple structures of soft robot implants more so when using elastomers and hydrogels.

With the help of these design principles and materials and structures fabrication techniques available in modern science, researchers, and engineers can develop new soft robotic implants that will be more functional, biocompatible, and comfortable for a patient. [7]

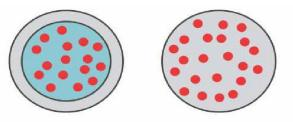
## **Mechanisms of Action**

It also describes different drug delivery systems and mechanisms of drugs.Soft robotic implants are transforming the way drugs are delivered due to its enhanced delivery systems that create efficient methods of medicine dispensation. Such systems can be broadly divided into controlled drug delivery systems and target and drug delivery techniques.

### **Controlled Release Systems**

Cone shaped systems in soft robotic implants allow the medications to be released at a calculated and consistent rate for long periods, maintain constant therapeutic concentrations, and reduce patient nonadherence. Key mechanisms used in these systems include: Key mechanisms used in these systems include: 1. **Diffusion-Controlled Systems:** 

- **Reservoir Systems:** Permeability: Medicated articles are constructed to contain drugs in a reservoir and the drugs are released through a surrounding membrane at a stated rate. It allows proper diffusion of the drug while maintaining a constant rate in this respect to regulate the delivery process.
- Matrix Systems: The drugs are placed in a polymer-based system. This happens as the drug leaches out of a matrix or when it has been dissolved by a matrix in which it has been incorporated. Some adjustable parameters include: The polymers from which the matrix material consists and the method and timing of cross-linking used to form the matrix structure all help to determine the release rate of TGF-beta.

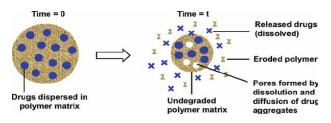


Reservoir device

Matrix device

## 2. Degradation-Controlled Systems:

• **Erodible Systems:** Such systems employ polymers with a biodegradable nature, and the pull apart in time to release the drug. The degradation rate of the polymer dictates the drug release rate where changes to the properties of the polymer can be adjusted to achieve optimal timing of releasing the drug.



#### 3. Stimuli-Responsive Systems:

• **pH-Responsive Systems:** These systems refer to systems that release drugs depending on variations in pH sensitivity making them ideal applications for specific regions of the body possessing different pH values like the stomach and the intestines.

Volume-3 Issue-4 || August 2024 || PP. 28-39

www.jrasb.com

https://doi.org/10.55544/jrasb.3.4.5

• Temperature-Responsive Systems: These release drug in accordance to the change in temperature, and ideal for use where heating of a certain area unleashes drug release. [8]

## Targeted Delivery Methods

Site specific delivery systems in the context of drug delivery seeks to ensure that a specific drug penetrates a target site with very little interaction with the rest of the body thereby reducing side effects. Soft robotic implants utilize various strategies for targeted delivery, including:

## 1. Magnetically Guided Systems:

When the implants are capable of being adorned with magnetic nanosphere, an external magnetic force can be used to control the location of the implanting devices. It affords this drug delivery system an accuracy in the localization of the drug, thus increasing the concentration thereof on the target region.

## 2. Micro- and Nano-Carriers:

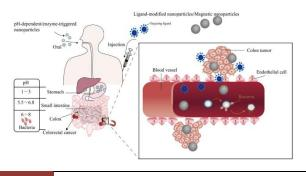
• They can also be used to fold and deliver drugs selectively to a desired location in the human body. These carriers can be coupled with ligands or antibodies to enhance the specificity of the drug's action such that it only accumulates in the defendant cells.

## 3. Ultrasound-Triggered Systems:

• Some drugs can be set off by transmission of frequencies in the form of ultrasonic waves from soft robotics implants. External stimuli such as waves impose mechanical pressure on the drug containing compartments or transfer heat which in turn causes the compartments to release the drug at the desired site.

#### 4. pH- and Enzyme-Responsive Systems:

- These systems get activated by the pH or enzyme profile in the particular tissue or the site of the disease. For instance, cancerous tissues can have lower pH and higher enzyme activity than non-cancerous tissues, which can be exploited to release anticancer drugs specifically.
- Consequently, with the integration of such advanced controlled release systems and novel targeted delivery mechanisms, soft robotic implants may enable effective, localized, repetitive, and long-lasting drug delivery that can enhance the effectiveness and safety of certain treatment regimens. [9]



## **Tissue Monitoring Techniques**

Soft robotic implants are versatile throughout the monitoring phase as they mainly offer advances approaches to continuous and real time monitoring of tissue. These implants come with highly developed sensors and actuators and functioning gathered and analyzed data mechanism, thus offering a detailed observation of the persons physiological condition.

## VI. SENSORS AND ACTUATORS

#### Sensors:

#### 1. Electrochemical Sensors:

A used to measure/monitor concentrations of biochemical substances like glucose, lactate, and oxygen. These sensors operate based on changes in the electrochemical activity to pinpoint molecules that are of interest, proven useful for monitoring diabetes and some metabolic events.

#### 2. Pressure Sensors:

The pressure variation sensors o These are used to monitor pressure changes within the body, which is vital in checking cardiac diseases, hypertension amongst others. Almost always employed when implants are used in blood vessels or cardiac tissue.

#### 3. Optical Sensors:

• Normally used to refer to impluse such as oxygen saturation and blood flow among other things using light. Incorporating optical sensors in soft body-embedding robotics can be used to offer non-contact determination of tissue oxygen supply and usage, which is crucial in identifying ischemic states.

## 4. Temperature Sensors:

Track shifts in surface temperatures at various locations within the body. These sensors are significant in identifying news of inflammation or infection besides regulating slight hyperthermia or hypothermia treatments.

## Actuators:

#### 1. Electroactive Polymers (EAPs):

One of the interesting properties of materials that are developed into actuators of EAP is that they undergo change in shape or size when an electric field is applied. They are applied in soft robotic implants to achieve desired movements or changes in response to signals from the outside environment, for instance switching the position of a sensor or releasing a drug.

## 2. Magnetoactive Polymers (MAPs):

It is integrating plastic actuators that respond to magnetic fields to allow for wireless means of controlling the functions of the implant. MAPs can operate as the stimuli initiating movements or adjust toward the stiffness of the implant to deliver different kinds of therapy. [10]

Collection and Processing of Real-time Data It is also vital in tissues monitoring with soft robotic implants to have information gathering and analysis in real time. This capability enables immediate recognition

www.jrasb.com

of alterations in the physiological health and early medical attendions.

## 1. Wireless Communication:

Soft robotic implants integrate wireless communication modules that relay information to other devices in the user interface or specific medical devices which include smart phones. With this wireless connection, there are no need for cords or wires used to transfer data hence providing music to the ears to the comfort of the patients.

## 2. Data Processing Units:

There are embodiments where specific data processing elements are integrated into implants to carry out preliminary data filtering and analysis. These units are useful in that they filter the information that is passed across by removing unnecessary data information, though they come in handy when dealing with large data sets as received from a continuous monitoring process.

## 3. Machine Learning Algorithms:

With the use of such tools as machine learning, complex data collected is analyzed. They are not only able to identify these patterns, the probability of developing certain illnesses and advice on the specific parameters of the particular patient. The use of the monitoring system through a machine learning model improves the performance of the monitoring system in terms of the level of accuracy.

#### 4. Cloud-Based Platforms:

This information can be transferred to the cloud technologies, where implants store and perform analyses of data. These systems make the data available for the healthcare professionals at a distance, helping them to check up the patients online, fine-tune the dosages or administer treatments, and tackle crises on the spot. **5. User Interfaces:** 

Versioned data visualization is created, so that patients and healthcare personnel could easily understand the gathered data. These interfaces provide clear and alert information to the users, so that they can easily identify their health situations and then execute correct actions.

Through the use of state-of-the-art sensors and, actuators, and receipt of data and analysis in real-time, soft implantable robotics enable full spectrum and constant tracking of various physiological characteristics. This integration also advances the care of chronic diseases, increases the level of patients' quality of life and introduces novelties in targeted medicine. [11]

#### Integration with Biological Systems Biocompatibility and Long-Term Stability

However, currently, there is a need to highlight biocompatibility and appropriate long-term stability as factors necessary for the effective application of soft robotic implants in the human body. Biocompatibility involves the specific capacity of a material to support the intended utilisation without provoking adverse react from the surrounding body tissue or the overall system. https://doi.org/10.55544/jrasb.3.4.5

Therefore, for soft robotic implants specifically, it is necessary for the materials used to be biocompatible, so that they do not elicit toxic, inflammatory, or immunogenic reactions.

### **Biocompatible Materials:**

• **Silicone Elastomers:** Commonly employed since versatile, as well as possess a very stable chemistry and do not not react with other components.

• **Polyurethanes:** High mechanical durability and good biocompatibility; widely applicable for cardiovascular applications.

• **Hydrogels:** Tender to touch and remarkably pliant thus would provide the nearest match to natural tissue that can in turn make them work well with long term implants.

#### Long-Term Stability:

• **Mechanical Durability:** Tissues and substrates exposed to the human body's variabilities and constant mechanical demands in particular for long periods must be able to endure the pressure.

• **Chemical Stability:** They should not degrade and should be able to retain their properties as they undergo the necessary processes in the human body such as exposure to different fluids and pH levels.

Recent technological improvements in the materials technology area have given new polymers as well as composites that exhibit improved biocompatibility in addition to rigidity and durability so that the implantations stay optimally healthy and conducive for longer periods of usage. [12]

#### Interaction with Human Tissues

Soft robotic implants interaction with the human tissues is one of the vital factors of their performance and uptake. In this case, success of integration depends on how this implant will interact mechanically to bones and how stable it will be in terms of biology around it.

#### **Mechanical Matching:**

• The mechanical characters of any implants must match the tissue it interacts with, for example in terms of elasticity of the implants, flexibility of the tissues in contact with the implants otherwise there may be contractions such as discomfort, mechanical inaptitude, and other related complications that precede implant failure or tissue breakdown.

#### Surface Properties:

• Some of the common strategies for the modified surface includes the coating with biocomaterials or impregnation with bioactive species to facilitate tissue incorporation and cell attachment on the implant. Cellular Interactions:

• Cells can be programmed to attach, proliferate and differentiate along the designed implant by embedding micro-scale patterns or chemical signals into implants. This is especially the case for implants referred to as 'regenerative medicine' implants or 'tissue engineering' implants. [13]

www.jrasb.com

# Reducing Antibody Production as well as Inflammation

Several questions and some of the significant issues with implantable technologies include One of the most significant problems when placing devices into the body is immune response and inflammation. This is because when such foreign materials are brought into the body, the immune system is likely to mount a defense against them and hence rejection and inflammation is not unlikely.

#### **Immune Evasion Strategies:**

• **Surface Coatings:** The immune cells can also be desensitized by applying on the implant surface antiinflammatory or immunomodulatory, that prevent the recognition and response to the implanted object. They may deliver Anti-inflammatory drug or molecules that suppress the activation of immune cells.

• **Hydrophilic Surfaces:** Therefore, hydrophilic interaction is more favorable than hydrophobic interaction due to lower immune response of the cell to hydrophilic materials. Scaling the implant surface roughness could also reduce the amount of protein and immune activation as a result of increased implant hydrophilicity.

#### Anti-Inflammatory Materials:

• Including anti-inflammatory agents within the construct of the implant can also help reduce inflammation in the surrounding tissues since a certain degree of inflammation is inevitable when tissues are cut or pierced.

#### **Encapsulation Methods:**

• A covering of a thin layer of material that can prevent it through immunological recognition can keep the immune system from attacking the implant while at the same time allowing for the transport of molecules that are required by the implant through processes like nutrient delivery and module delivery.

Such an undertaking means that researchers and developers of soft robotic implants for medical applications can improve the safety, efficiency, and durability of the implants through well-planned interactivity with the human tissues, and by avoiding triggers that lead to immunity and inflammation in the body. [14]

## VII. CASE STUDIES AND APPLICATIONS

#### **Drug Delivery Applications**

Yielding also pointed out that soft robotic implantation has a high probability in the area of drug delivery, particularly diseases that are with long-term such as diabetes and cancer, pain and postoperative treatment.

#### **Chronic Disease Management**

**Diabetes:** The implantation of soft robotics for diabetes is revolutionizing the conception of treatment with precision and constancy of insulin injection. They can https://doi.org/10.55544/jrasb.3.4.5

also mimic a pancreas because it will be able to detect very high levels of glucose and will release insulin in a ratio of 1:1. This approach helps in maintaining the ideal glucose levels in the blood which is very crucial since it shields the body against other complications linked to diabetes including heart diseases and nerve damage. [15] Cancer: Soft robotic implants can also be useful in oncology, as it prescribes the delivery of chemotherapy agents to the cancerous tissue only. This is a directed way of handling the diseases and it minimizes incidental toxicities experienced in the body as it delivers more concentrations of the molecules or radiations to the cancerous cells as compared to healthy cells. This way, an implant providing the chemical in question can release a constant and long-term supply of the drug; it will improve the benefit/cost equation and help mitigate any discomfort from the patient. [16]

According to research findings in the literature, pain is reported to be among the more frequent symptoms that patients experience during postoperative phases.

Self- healing and soft robotic systems are also effective particularly in the administration of analgesics and generally the improvement of the post-operative care through drug delivery.

• Pain Management: Self-healing materials can be convenient to employ soft robotic implants in conditions like delivering analgesic drug to the site of pain for example. That being said, the technology enables modulation of these pain pathways and therefore reducing the opioid dose needed systematically hence reducing the side effects on a patient, particularly after or during surgery.

• **Postoperative Care:** After special surgeries where robots can be implanted with some crucial substances like antibiotics or even anti-inflammatory substances can be released to the particular area that has been operated on. This is because; such selective drug delivery reduces instances of getting infected, reduces inflammation, and speeds up the rate of healing, hence; improvements in the post-operational outcomes. [17]

Soft robotic implants is another major advancement in the treatment of the patient because it can deliver medicine directly to the specific body part of the patient removing the other part of the body while avoiding side effects to other organs as well as reduce pains experienced in chronic diseases, post-operative care among them juggling of treatment results in better outcome of the patient since the dosage of the medicine applied is increased while side effects and complications thereof are minimized. Future research in this line is expected to build up on the novel techniques of employing soft robotic implants to draw more hospital practice.

#### Tissue Monitoring Applications

Sof tissue robots that have embedded analytic sensors and Functional actuators are well advantageous in monitoring of retarded vigorous signs in a real-time manner for enhancing health care delivery especially on essential delicate organs such as cardiovascular system, neurological system, and for wound healing.

## **Cardiovascular Monitoring**

Soft robotic implants designed for cardiovascular monitoring provide continuous and accurate measurements of essential parameters such as:

• **Blood Pressure:** It revealed to them that through implants they are capable of monitoring bodily pressure in real time that is essential in the lives of those with high blood pressure issues and Cardiovascular diseases.

• Heart Rate Variability: Thus, monitoring of Hrv is useful to identify the components of autonomic nervous system and to prognosis cardiovascular events.

• Arterial Stiffness: Arterial stiffness can be assessed to diagnose and describe the development of early atherosclerotic lesions; the assessment can also allow for the measurement of the efficiency of the cardiovascular system. [18]

### **Neural Activity Monitoring**

Soft robotic implants for neural activity monitoring are designed to:Soft robotic implants developed for recording neural activity are intended to:

• Monitor Brain Activity: They can both monitor activity in the brain, such as the neural signals, or provide signals to a certain area of the brain that will assist in the diagnosis as well as cure of some diseases such as epilepsy, or Parkinson's.

• **Peripheral Nervous System Monitoring:** Electromyography is reliable when assessing the viability of nerves, as well as for diagnosing Diseases that involves the peripheral nerves. [19]

In this issue, we present articles that focus on specific areas including immunology, regenerative medicine and wound healing.

Soft robotic implants equipped with sensors can monitor parameters critical for wound healing and tissue regeneration, including Soft robotic implants that are embedded with sensors are capable of tracking vital factors that are noteworthy to evaluating the wound healing and tissue regeneration protocols including:

• **Temperature:** A basic advantage of using symptomology is that one is able to record the temperature changes of the areas surrounding the wound in order to diagnose an infection as well as monitor the healing progress of the wounds.

• **pH Levels:** It is rather difficult to speak about the fact that constant monitoring of the tissue pH in the wound accelerates and also helps to determine the most optimal approach to the problem.

• **Oxygenation:** Additional to the non-invasive imaging, indicators of tissue oxygen availability can be utilized for the assessment of tissue health and making therapeutic intervention that may increase oxygen supply options.

New potential possibilities in health care provided by advanced sensors are as follows: that cardiovascular process can be monitored to an extremely https://doi.org/10.55544/jrasb.3.4.5

high degree; that neuro processes can be watched simultaneously; or that the phases of wound healing can be observed. They expect that these implants will be able to improve the patient's treatment constantly and effectively monitor the primary life signs which should help defining various health issues and contribute to the improvement of the treatment procedures in several fields of medicine. Further work on this front that is, more research done in this area will assist improve on the type, size and function of the soft robotic implants already in use by the clinicians. [20]

#### **Technological Advancements**

Thesis II: Novel and Creative Processes: Technologies in the formation of microstructures & nanotechnology Recent advancements in microfabrication and nanotechnology have significantly enhanced the capabilities and functionalities of soft robotic implants:

• **Miniaturization**: Printed electronics such as photolithography and soft lithography technologies such as photolithography and soft lithography technology can be used to create miniaturized substructures of the implants. It also permits the fabrication of dense systems that may be incorporated and introduced without significantly disrupting the average human lifestyle as they blend with living cells.

• Nanoparticle Drug Delivery Systems: Thus it has justified its relevance whereby nanotechnology in pharmacy can also develop drug nanoparticles that would encapsulate the drug and release it in a slow rate. These nanoparticles can be dissolved in the soft robotic implants thus reaching the specific organs that would enable drug delivery that is more therapeutically superior with minimum side effects.

• **Biofunctionalization:** The NIH promoting the use of nanotechnology therefore consists in using biomolecules and nanostructures on the surface of implanting materials and in encouraging interaction with other biological structures.

This is because biofunctionalization strengthens the physical properties of the soft robotic implants in vivo to perform with superior efficiency and reliability. [21]

Wireless Communication and Power Supply is another category that has experienced an evolution in recent times due to advance in the area of technology. Soft robotic implants benefit significantly from advances in wireless communication and power supply technologies:

• Wireless Data Transmission: Anything that is hardwired can be made wireless through the use of bluetooth and RFID devises in transferring the information from the implants to other devises. This capability allows patient treatment by indwelling cardiovascular telemetry, for continuous monitoring of the beat, blood pressure, and other vital signs and for the control of implant functions without a wire connection.

• Wireless Power Transfer: Through inductive coupling and electromagnetic resonance, it becomes

possible to establish WPT to the implants without charging them or plugging them into a power source from time to time. From the above knowledge the following findings were detected; this innovation increases the durability of the implant and its feasibility and also cushions the patients from the irritation and even infections they may occasion by surgery operations.

• Energy Harvesting: One of the categories of devices that can be placed inside the human body to harvest energy: the devices that are equipped with solar cells or energy converting elements such as piezoelectric material/ thermoelectric generators that can absorb energy from the body movement or heat. this selfsufficiency capability also sharpens the functional duration of implants, it also tries to reduce dependence on other powers sources which are foreign. [22] A brief overview of Machine Learning, a subset of AI, to advance health care determinations for individual patients.

Machine learning (ML) and artificial intelligence (AI) are revolutionizing personalized medicine through their ability to analyze vast amounts of data and derive actionable insights:

• Data Analytics: Stemming from the APPS paradigm, highly developed pH-responsive soft Robots like endoscopic Robots can decode physiological monitoring data and parameters of the mentioned specific patient through integrated ML algorithms based on the FP. It is useful in determining such diseases that may compound as well as in determining the treatment that is essential in order to achieve the best results for every patient in regards to their present diseases.

• Decision Support Systems: Healthcare practitioners can then be assisted by decision support systems, otherwise automated by artificial intelligence in data analysis from monitoring to coming up with clinical decisions. They can, therefore, emphasize developing issues, propose that changes be made to the management strategies, and warn the caring professionals of emergent states in real time.

• Patient Monitoring and Management: While using the ML models, one can quantify the patient state, watch for changes and even possible degradation, as well as contemplate the data this one or another model received and make a prognosis on the base of such models' practice. This is a proactive idea in defining the particular care that patients need and providing them with the most efficient approaches to their situation. [23] Advances in micro fabrication and nanotechnology, wireless technology and energy transfer, and artificial intelligence and machine learning are the real game changers for enhancing the fabrication and implementation of the soft robotic implants. Every of the stated innovations is enhancing the precision, rate, and flexibility of implants in medication, liberalizing its integration with customized medications boosting the client success rate of its therapies throughout various https://doi.org/10.55544/jrasb.3.4.5

areas of medication. Further advancement and employment of such technologies in the subsequent studies will lead to novel functionality and employment of soft robotic implants in field of practice.

## VIII. CHALLENGES AND LIMITATIONS

Three technical challenges involved in design and manufacturing were identified to frame the context of investigation:

• Material Selection: Choosing materials that are biocompatible and can also be mechanically capable of meeting the various tests that are presented by the human body is fairly Stage. The structure and mechanics of the material should not alter, possess different characteristics, or be unsuitable for the physiological environment surrounding the body part and should not elicit or contribute to any pathological alteration upon contact with mechanical stress.

• **Integration of Components:** The integration of the sensors, actuators, and power source into small scale implants may be difficult to work out since they used to be designed to function as required and can have long life expectancy. The miniaturization of the overall set of components continues to remain difficult without compromising the efficiency factor this remains a key challenge unfolds to technologists.

• Mechanical Stability: This brings out one of the major demerits of how challenging it is to ensure that shown soft robotic implants do not compromise their structures and functionalities as they are used within extended intervals of time in relatively dynamic biological environments. It has to be easily coat and it should not affect the use of the implant in anyway and also hold up to physical stress like bending stretching etc [24]

## **Regulatory and Ethical Considerations**

Soft robotic implants are subject to stringent regulatory requirements and ethical considerations: Soft Robotic Implants focal point the retreat and involve various levels of regulations & ethical connotations such as:

• **Regulatory Approval:** As is the case with some other nations, Certification of medical devices or approval to sell them in the United States for instance by the Food and Drug Administration means that a certain device has been subjected to rigorous tests to meet formal requirements on safety and reliability. The creation of soft robotic implants is a complex procedure and as is the case with most integration of various kinds of technologies, the authorization of such implants might be slowed down.

• **Privacy and Data Security:** Several patients do not accept usage of implants that gather individual information and transfer them through the internet out of concern regarding privacy violation and data theft. Confidentiality is paramount as regards the handling of patient information and ensuring that everyone with ill-

www.jrasb.com

intent does not get access to the patient's details; this is through ensuring secure channels are maintained within the communication processes of the patients' data.

• Ethical Use of Technology: Solicit moral issues like consent in the people who undergo implantations, adverse effects that come with the invasive methods, the social impact of creating enhanced human capabilities using technology. [25]

Compliance and safety of the patients are some of the significant issues that are vital to address in the cases related to the application of soft robotic implants:

• **Invasive Procedures:** Lap demands come with some level of risks after the implantation procedure touching on areas such as infection, tissue inflammation, and surgery complications among others. The risks involved are the same and thus there are new methods which manufactures are developing to reduce patient risks.

• Long-term Reliability: It is very essential that any type of soft robotic implant has functionality and the ability to always maintain the biocompatibility for years of use. When machinery fails or has a malfunction, it may cause un-desirable consequences where sometimes additional processes unwanted by the patient are performed.

• **Patient Acceptance:** Implantation depends upon the number of advantages over a regular technique or system as well as its comfort and acceptance by the patient as well as the staff. While handled information that is safety, potency and possible ramifications for the use of implants are equally as important for the more generalized usage of implants within practice. [26]

Despite many challenges targeting health care issues, soft robotic implant face quite several technique, legal, ethical, and security questions. To move further ahead, the said challenges can be defeated by studying these aspects in detail and integrating the theory and practice in designing and manufacturing the soft robotic implants according to the fine line of regulations while being ethical throughout the practices to make the specific field advanced and improve the results and survival rates of the patients with such artificial implants.

## IX. FUTURE DIRECTIONS

It is a good opportunity to develop personalized and precision medicine that can cure or indeed manage diseases in their early stages and with higher probability. The future of soft robotic implants holds immense potential for advancing personalized and precision medicine: Future development of soft robotic implants is expected to bring significant benefits to modern healthcare practices as well as to personalized and precision medicine.

• **Personalized Treatment Strategies:** Incorporating biosensors and artificial intelligence analytics in soft and flexible mater, biosensors, and AI analytical information pertaining to the patients can be captured and processed

in real-time when the implants are administered with such materials. This capability implies the flexibility of treatment by varying the recommended treatment plan in relation to the given physiological reaction and disease

path in a patient.
Precision Drug Delivery: Nanotechnology alongside with a method of how it interacts with implant to allow delivery of medication to a specific site of interest like tissue or organ. It also indicates how to decrease the chance of developing side effects that are inherent to the system and how to improve the efficiency of the treatment process, which paves the way to the rendre prescription of drugs tailored to the nature of a particular patient's illness.

• Genomic and Biomarker Integration: An integration of genomic data and biomarker analysis with the implants the new method in soft robotic implantation is effective to advance the examination of personalized medicine in the future. So, through genetic implant, the design of implants will show that a certain disease is likely to develop and hence implants will aid in early disease diagnosis and treatment to be carried out.

# Integration of the proposed technology with other medical equipments

Soft robotic implants are poised to integrate seamlessly with other medical technologies, enhancing their capabilities and applications: Soft robotic implants are designed to be compatible with other technologies in medicine, thus promising to elevate these technologies' performance and the fields in which they can be used:

• **Robot-Assisted Surgery:** It is of great feasibility where soft robotic implants add onto the robotic surgical systems in as providing an improvement on effectivity and safety in operations. Some of the uses could include controlling the tissue as a tool for reshaping, a means of delivering operative site targeted drugs and the monitoring of the patient's response all at once.

• **IoMT (Internet of Medical Things):** Smart Implants with IoMT platforms make the perpetual presence and reporting to the doctor's chambers possible". This connectivity enhances patients care, ensures timely interventional, and provides capacity by mean of telemedicine especially to various regions of rural.

• **Biomedical Imaging:** Soft robotic implants that exist within human tissue possess an inherent capability of directly interfacing with MRI and CT scanners to create such topographical maps. As a result of this integration, implants can be placed accurately, and the anatomical and histological reactions to increase understanding of treatment regimes may be assessed.

## Picking up Current and Future Trend Area

Future research in soft robotic implants is likely to focus on several emerging trends and innovative applications

• **Bioinspired Design**: Biomedical uses of soft robotics promise enhanced treatment solutions, and in this application area, biomimetic concepts are used to design soft robotic implants. These designs have the goal of

www.jrasb.com

replicating natural kinematics, dynamics, flexibility and biomorphic form, in order to enhance the metaphysical performance and integration of the implant body.

• Smart Materials and Sensors: The future or Third Generation implants are the ones that will be embedded with smart materials like shape memory alloys, selfhealing polymers, among others; will enable the implants to adapt in regard to changes in the physiological and mechanical loads. New introductions will place advanced sensors for biomarker identification as well as context to diagnose.

• **Regenerative Medicine:** Soft robotic implants are relatively a new category of implant and a promising area of research with one of the most relevant uses being the use in assisting the tissue grafting as well as the healing process. Active proteins, construction materials and sensors that track tissue microenvironment are periodically applied in order to for tissue repair as well as functional recovery of implants.

## • Ethical and Societal Implications:

There are several ethic points that are going to appear; the confidentiality of the patient, the right of the patient to choose, and the availability from the issue of equity in the distribution of the implant technologies. A few more of social acceptance, rules, policies, and policies towards innovate in medical robots will decide the advancement of the area of soft robotic implants.

Considering the advancement revealed in the existing study, the outlook for soft robotic implants is positive and soon, further areas of interest will be given in the following works: Conducting more contacts with patients who had severe TBI, searching for comfortable compatible technologies with soft robotic implantary use, researching new directions for future studies, and more objectives will be briefly briefly outlined below. Understanding these opportunities and overcoming deficiencies of present days, soft robotic implants could alter significantly further prospects of the health care services and can give positive impact to patients to further advance the medical science in the decades ahead. [27]

## X. CONCLUSION

Thus the field of soft robotic implants is said to be an exciting frontier in the field of health care that marks an exciting era of advances in medical practice in as much as implementation of innovation and merging with other technologies. A realm for personalized and precision medicines seems plausible as reported that implants are capable of capturing real-time patient data; introducing precise therapy; and recalculating the treatment plan depending on response that a particular patient has given to the approached treatment. Compatibility and inter-operability with other medical technologies including robotic surgery and biomedical imaging augments the expansiveness and efficacy of soft robotic implants for various applications in medicine. In the future, fundamentals of the design, the concept of smart material, and regenerative medicine offer expectations of more sophisticated mechanical performance and the biological compatibility of the implant. Legal factors such as patient confidentiality and rights to access to adequate treatment pose crucial ethical concerns in medical robotics for patient safety. Looking to the future as the scholarly inquiry expands, further specific developments of the novel design, engineering, and biomaterial aspects of soft robotic implants will be crucial to optimize patients' health and global transformation of the delivery of healthcare. Through cooperation with biomedical engineering experts, surgeons, and agency, the future promises miraculous uses of soft robotic implants for increasing patients' quality of life and setting new standards in addressing numerous diseases in the years to come.

## REFERENCES

- [1] Whitesides, G. M. (2018). Soft Robotics: An Emerging Paradigm. *Annual Review of Biomedical Engineering*, 20, 85-102.
- [2] Rus, D., & Tolley, M. T. (2015). Design, fabrication and control of soft robots. *Nature*, 521(7553), 467-475.
- [3] Trimmer, B. (2013). A journal of soft robotics: Why now? *Soft Robotics*, 1(1), 1-4.
- [4] Kim, S., Laschi, C., & Trimmer, B. (2013). Soft robotics: A bioinspired evolution in robotics. *Trends in Biotechnology*, 31(5), 287-294.
- [5] Guo, B., & Ma, P. X. (2014). Synthetic biodegradable functional polymers for tissue engineering: A brief review. *Science and Technology of Advanced Materials*, 15(1), 014101.
- [6] Mirvakili, S. M., & Hunter, I. W. (2018). Artificial muscles: Mechanisms, applications, and challenges. *Advanced Materials*, 30(6), 1704407.
- [7] Dargahi, J., Najarian, S., & Jalili, N. (2010). Introduction to tactile sensing and display technologies and applications. In Tactile Sensing and Display Technology for Minimally Invasive Surgery (pp. 1-36). Springer, Boston, MA.
- [8] Siepmann, J., & Siepmann, F. (2008). Mathematical modeling of drug delivery. *International Journal of Pharmaceutics*, 364(2), 328-343.
- [9] Allen, T. M., & Cullis, P. R. (2004). Drug delivery systems: Entering the mainstream. *Science*, 303(5665), 1818-1822.
- [10] Jeong, J. W., Yeo, W. H., Akhtar, A., Norton, J. J. S., Kwack, Y. J., Li, S., ... & Rogers, J. A. (2013). Materials and optimized designs for human-machine interfaces via epidermal

Volume-3 Issue-4 || August 2024 || PP. 28-39

www.jrasb.com

electronics. Advanced Materials, 25(47), 6839-6846.

- [11] Gao, W., Emaminejad, S., Nyein, H. Y. Y., Challa, S., Chen, K., Peck, A., ... & Javey, A. (2016). Fully integrated wearable sensor arrays for multiplexed in situ perspiration analysis. *Nature*, 529(7587), 509-514.
- [12] Ratner, B. D. (2001). Biomaterials science: An introduction to materials in medicine. *Academic Press*.
- [13] Engler, A. J., Sen, S., Sweeney, H. L., & Discher, D. E. (2006). Matrix elasticity directs stem cell lineage specification. *Cell*, 126(4), 677-689.
- [14] Anderson, J. M., Rodriguez, A., & Chang, D. T. (2008). Foreign body reaction to biomaterials. *Seminars in Immunology*, 20(2), 86-100.
- [15] Censi, R., & Esposito, S. (2014). Drug delivery for diabetes management: From traditional therapies to advanced technologies. *Medical Devices: Evidence and Research*, 7, 361-372.
- [16] Blanco, E., Shen, H., & Ferrari, M. (2015). Principles of nanoparticle design for overcoming biological barriers to drug delivery. *Nature Biotechnology*, 33(9), 941-951.
- [17] Li, J., Mooney, D. J., & Designing hydrogels for controlled drug delivery. *Nature Reviews Materials*, 16(6), 579-592.
- [18] Choi, J., Cho, H. R., Kim, J., Lee, J. Y., Choi, H., Hong, N., ... & Kim, D. H. (2020). Mechano-acoustic sensing of physiological processes and body motions via a soft wireless device placed at the suprasternal notch. *Nature Biomedical Engineering*, 4(2), 148-158.
- [19] Kim, T. I., McCall, J. G., Jung, Y. H., Huang, X., Siuda, E. R., Li, Y., ... & Bruchas, M. R. (2013). Injectable, cellular-scale optoelectronics with applications for wireless optogenetics. *Science*, 340(6129), 211-216.

Khan, F., Tanaka, M., Ahmad, S. R., &

https://doi.org/10.55544/jrasb.3.4.5

- [20] Khan, F., Tanaka, M., Ahmad, S. R., & Morimoto, Y. (2017). Design strategies for tissue regeneration and repair using implantable devices. Advanced Healthcare Materials, 6(5), 1601089.
- [21] Jain, R. K., & Stylianopoulos, T. (2010). Delivering nanomedicine to solid tumors. *Nature Reviews Clinical Oncology*, 7(11), 653-664.
- [22] Dagdeviren, C., Yang, B. D., Su, Y., Tran, P. L., Joe, P., Anderson, E., ... & Rogers, J. A. (2014). Conformal piezoelectric energy harvesting and storage from motions of the heart, lung, and diaphragm. *Proceedings of the National Academy of Sciences*, 111(5), 1927-1932.
- [23] Obermeyer, Z., & Emanuel, E. J. (2016). Predicting the future - Big data, machine learning, and clinical medicine. *New England Journal of Medicine*, 375(13), 1216-1219.
- [24] Laschi, C., & Cianchetti, M. (2014). Soft robotics: New perspectives for robot bodyware and control. *Frontiers in Bioengineering and Biotechnology*, 2, 3
- [25] Gogia, S., & Ramesh, S. V. (2019). Regulatory requirements for medical devices: A review. *Medical Devices: Evidence and Research*, 12, 87-98.
- [26] Mendoza, M., Gonçalves, F. C., & Stroeken, J. (2021). Patient compliance in the use of medical devices for chronic diseases: A review. *Journal of Clinical Engineering*, 46(1), 1-11.
- [27] Shademan, A., Decker, R. S., & Opfermann, J. D. (2016). Current and emerging trends in the application of soft robotics in medicine. *Current Opinion in Biomedical Engineering*, 1, 15-22.

This work is licensed under a Creative Commons Attribution-NonCommercial-NoDerivatives 4.0 International (CC BY-NC-ND 4.0)